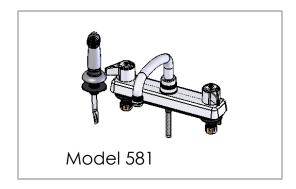
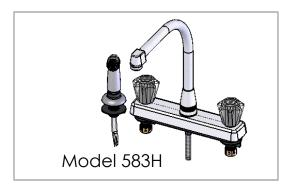
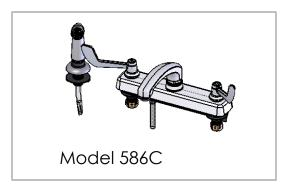
580 Series

1/4 TURN SUPRVALVES









NOTE: Some Item Numbers Have Been Changed and Marked With Red Letters



8" Ledge Type Kitchen Sink Faucet Shell Style

Features: Ceramic Disc valves- replaceable seats

Solid Brass Bodies with 8" Shell Cover

Polished Chrome Plated Finish

1/2" NPS Supply Fittings

Model	Description
580S	6" Spout w/ Metal Handles
580	8" Spout w/ Metal Handles
580T	12" Spout w/ Metal Handles
580F	14" Spout w/ Metal Handles
580C	Cast Spout w/ Metal Handles (Old # 582A)
580D	D-Spout w/ Metal Handles (Old # 582)
580H	Hi-Rise Spout w/ Metal Handles
580G	Gooseneck Spout W/ Metal Handles
582S	6" Spout w/ Acrylic Handles
582	8" Spout w/ Acrylic Handles
582T	12" Spout w/ Acrylic Handles
582F	14" Spout w/ Acrylic Handles
582C	Cast Spout w/ Acrylic Handles (Old # 588A)
582D	D-Spout w/ Acrylic Handles (Old # 588)
582H	Hi-Rise Spout w/ Acrylic Handles (Old # 586)
582G	Gooseneck Spout W/ Acrylic Handles
581	8" Spout With Spray- Metal Handles
581C	Cast Spout With Spray- Metal Handles (Old # 583A)
581D	D-Spout With Spray- Metal Handles (Old # 583)
581H	Hi-Rise Spout With Spray- Metal Handles
583	8" Spout With Spray- Acrylic Handles
583C	Cast Spout With Spray- Acrylic Handles (Old # 589A)
583D	D-Spout With Spray- Acrylic Handles (Old # 589)
583H	Hi-Rise Spout With Spray- Acrylic Handles (Old # 587)
586	8" Spout With Spray & ADA Wrist Handles
586C	Cast Spout With Spray & ADA Wrist Handles
586D	D-Spout With Spray & ADA Wrist Handles (Old # 184)
586H	Hi-Rise Spout With Spray/ADA Wrist Handles
589S	6" Spout -Less Spray-Wrist Handles
589	8" Spout -Less Spray-Wrist Handles
589T	12" Spout -Less Spray- w/ Wrist Handles
589F	14" Spout -Less Spray- w/ Wrist Handles
589C	Cast Spout -Less Spray-Wrist Handles
589D	D-Spout -Less Spray-Wrist Handles (Old # 183)
589H	Hi-Rise Spout -Less Spray-Wrist Handles

Quality Craftsmanship Since 1892

When Ordering Specify Complete Model Number

© 2007 UNION BRASS MFG. CO.

Rev. 15/03/07 Form No. 580.102